# SDO® Original Sensory Dynamic Orthosis





# PCP73A, PCP73B & PCP73C DZ Suit Order Form

**Patient Details** All fields are required in order to process your order Patient Reference No.: Order Details Is this their first SDO®? No Yes First Name: \_\_ Date: \_ Date Required: Order No.: \_ Surname:\_ Contact Name: \_ Date of Birth: Contact Phone No.: Diagnosis:\_ Email:\_ Phone Hospital/Clinic: Contact me about my order via: Email Attached with order: Consent form\* Delivery Address: Images \*(Signed consent form must be supplied when providing patient images) Clinician Number: Post Code: **Specifications** Sleeves: No sleeves Short sleeves Long Sleeves Crotch: Open crotch Closed crotch Gastrostomy site: Yes (Please mark position at first fitting only, if a gastro opening is required) **Soft Binding:** Yes (Soft binding will be applied to neck and crotch only, in complementing colour or theme if selected) Zip Position (please specify) Front: Double front Double expander front zip Double front with centre panel This suit comes with a closed back zip as standard. Back: X Closed Length:\_ Themes 1 Spaceman 2 Astronaut 3 Footballer 4 Striker 5 Goalie 6 Noir 8 Pink Aztec 9 Leopard Flower 12 Ultraviolet 7 Silver Aztec 10 Lavender 11 Daisy 13 Mermaid 14 Starlight 15 Marshmallow 16 Tribal 17 Blue Frenchie 18 Fawn Frenchie 23 Major 19 Cadet 20 Lance Corporal 21 Pilot Officer 22 Admiral 24 General Please select one of the themes above, your garment will be manufactured according to the theme selected. Alternatively, select a plain coloured garment below. Without either a theme or plain garment selection, we cannot proceed with your order. Plain Coloured Garments (Base fabric, panels, binding and thread are all the same colour) White Beige Pink Black Navy Blue/Black\*

When completed, please click: customerservice@jobskin.co.uk to email your electronic order form

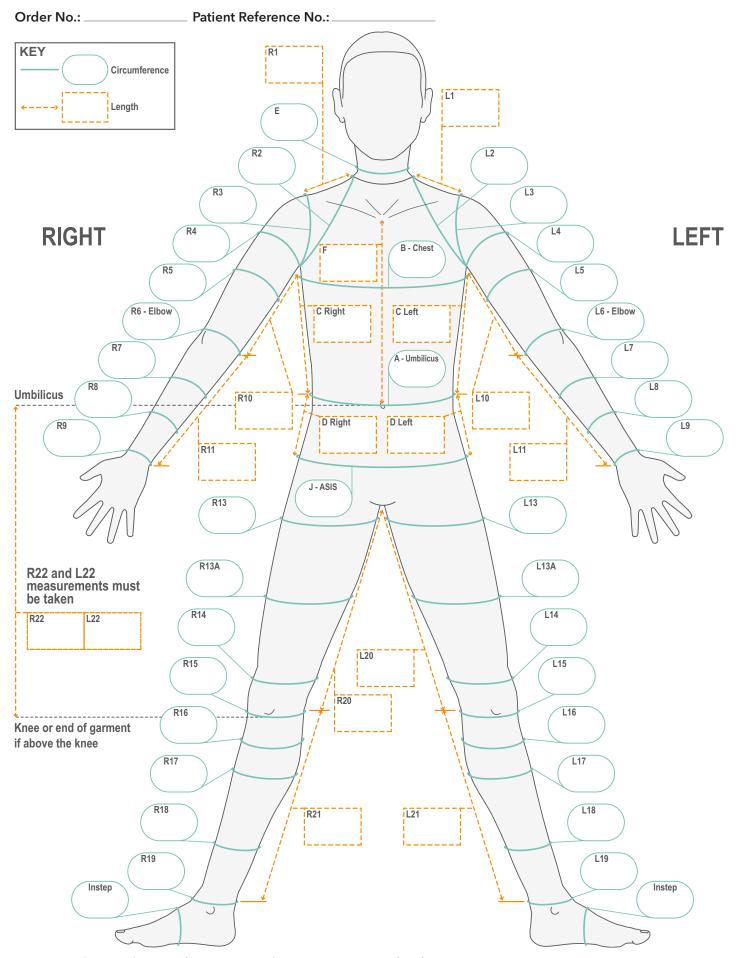
Please download your electronic forms directly from our website - www.jobskin.co.uk/file-download

\*Navy base fabric, black panels, binding & thread

## SDO® Original

# Medigarments Ltd®

**DZ Suit Order Form** 



Important: Please make sure when measuring for an SDO® garment that the patient is measured lying down, supine and in the best position of alignment.



Medigarments Ltd®

DZ Su	iit O	rder Form DESIGN	ED ARO	UND YO
Order	No.	.: Patient Reference No.:		
		nt: Please make sure when measuring for an SDO® garment that the wn, supine and in the best position of alignment.	patient is	measured
Circu	ımf	erence Measurements (C)	Left (cm)	Right (cm)
Α	С	Level with umbilicus, 10mm less than 'at rest' circumference		
В	С	Level with chest in line with the axillary crease		
Е	С	Base of the neck		
J	С	Level with Anterior Superior Iliac Spine (ASIS)		
2	С	Shoulder joint from base of the neck (at point where neck meets shoulder below ear lobe), under the axilla and back to the same point. (Scapula set against the chest wall and the arm by the side of the body). One should be able to slide a finger under the tape measure at the front of the axilla		
3	С	Shoulder joint acromion process under the axilla and back to the same point. (Scapula set against the chest wall and the arm by the side of the body). One should be able to slide a finger under the tape measure at the front of the axilla		
4	С	Upper arm level with axilla. Arm should be by the side		
5	С	Mid upper arm level with muscle bulk of biceps, 5mm less than 'at rest' circumference		
6	С	Elbow joint with arm extended or end of sleeve		
7	С	Forearm level where muscle bulk is greatest, 5mm less than 'at rest' circumference		
8	С	Forearm at musculotendinous junction (approximately 1/3 of forearm up from the wrist)		
9	С	Wrist level with wrist crease or end of sleeves		
13	С	Leg level with the groin and gluteal fold		
13A	С	Mid-thigh level with muscle bulk, 5mm less than 'at rest' circumference		
14	С	Above knee at suprapatellar margin or end of shorts		
15	С	Level with knee joint (in line with mid patella)		
16	С	Below knee at upper margin of tibial tuberosity		
17	С	Level with bulk of calf, 5mm less than 'at rest' circumference		
18	С	Level with mid-lower leg, at point of musculotendinous junction		
19	С	Ankle level with upper margin of medial malleolus		

Length Measurements (L)				Left (cm)	Right (cm)
С	L Point level with axillary crease measure down side to a point level with umbilicus				
D	L	Point level with umbilicus to Anterior Superior Iliac Spine (ASIS) on anterior	surface		
F	Below sternal notch to umbilicus on the anterior surface of the chest with the ribs held in best position of alignment. This measurement dictates the scoop of the neck at the front				
10	L	Axilla to cubital crease on the medial border or to end of short sleeve			
11	L	Point level with the cubital crease to wrist crease or end of long sleeve along ulnar border of forearm			
20	L	Inside leg groin to knee or end of SDO®			
21	L	Knee joint in line with mid-patella to upper margin of medial malleolus - measured on medial border			
22*	L	Point level with umbilicus on anterior surface to knee or end of garment if al			

*Note	*Note: Measurements R22 and L22 must be taken. Without this, we are unable to process your order						
Leng	th I	Measurement for Sleeveless Suits (L)	· · · · · · · · · · · · · · · · · · ·	Left (cm)	Right (cm)		
1 L Acromion to base of neck or width required for Sleeveless Suit							

Instep C Around instep or waist of the foot (only if stirrup required)

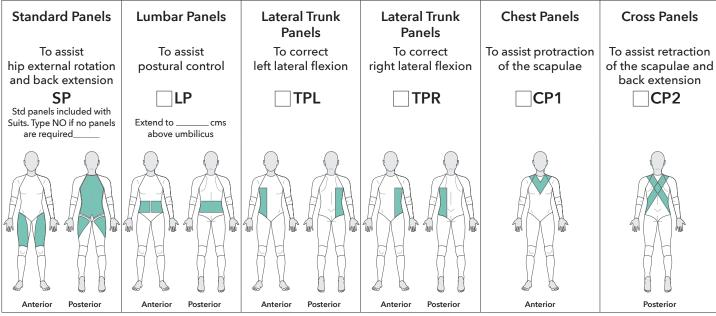
## SDO® Original

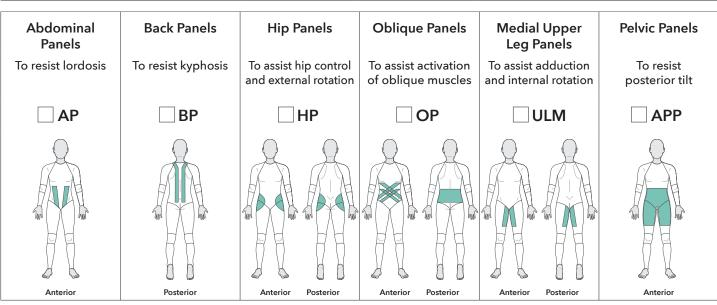
**DZ Suit Order Form** 

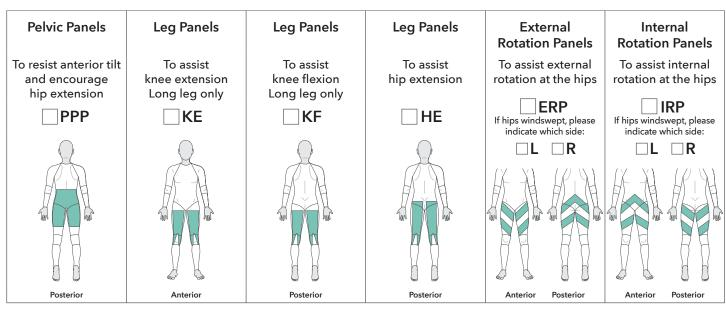
Medigarments Ltd®
DESIGNED AROUND YOU

Order No.:	Patient Reference No.:
	I alielit ivelelelice ivo

#### Reinforcement Panels (Please specify)







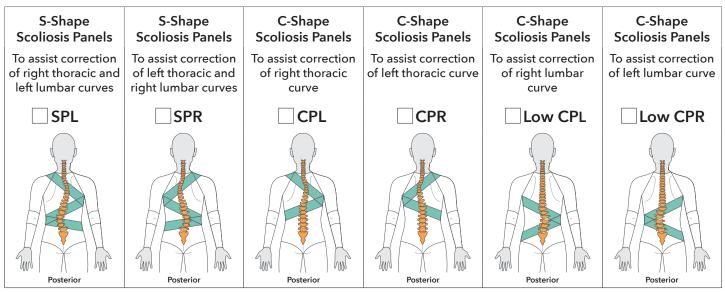
## SDO® Original

DZ Suit Order Form


Medigarments Ltd®
DESIGNED AROUND YOU

Order No.:	Patient Reference No.:
O1401 110	i dilciti itcici ciicc i to::

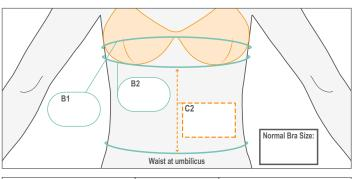
#### Scoliosis Reinforcement Panels (Please specify)

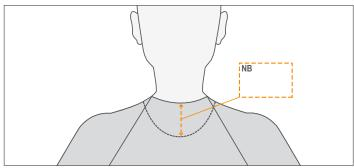


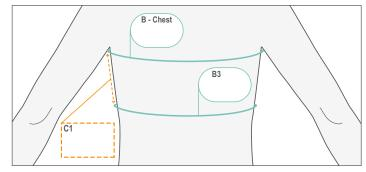
0	ptional Scoliosis Measurements	Left (cm)	Right (cm)
L Drop from axilla down to centre point of first panel			
L	Waist up to centre point of second panel		
L Drop from hip to centre point of last panel			



\* NOTE: Paediatrics - width of panel must be between 4-10cm Adults - width of panel must be between 6-12cm







Mea	ısuı	rements for Bra Vest	(cm)
B1	С	Overbust circumference	
В2	С	Underbust circumference	
C2	L	Length from underbust to waist	
Normal bra size			
Back Scoop Neckline Options			(cm)

Back	50	coop Neckline Options	(cm)
NB	L	Neckline scoop length at back	

For neckline scoop at front, see  ${\sf F}$  measurement

### Style Options

V Neck	Round Neck	
--------	------------	--

Mea	sur	rements for Rib Flare	(cm)
В	С	Circumference level with chest in line with the axillary crease	
В3	С	Rib flare circumference at widest part	
C1	L	Length from axilla to rib flare at widest part	